

# IAP300-822-PE

**AX3000 Ceiling Mounted AP** 

# **Highlight Features**

- Support 802.11ax MU-MIMO Technology
- Support 802.11K/V Roaming Technology
- Central Managed by IGW500 Internet Gateway
- Self-Provisioning Networking Supported
- Lifetime Free Maipu MMC Cloud Management



Maipu Communication Technology Co., Ltd Maipu Mansion, No.16, Jiuxing Avenue Hi-Tech Zone Chengdu, Sichuan Province P. R. China URL: http://www.maipu.com

### **Key Features**

#### High-speed Gigabit dual-band wireless

The IAP300-822-PE supports 2.4GHz and 5GHz dual-band concurrent communication. The 2.4GHz and 5GHz bands adopt a new generation of Wi-Fi wireless standard 802.11ax, providing 2.4GHz 574mbps and 5GHz 2402mbps. The highest access rate of the whole device is 2976Mbps. Compared with the traditional 802.11ac wireless AP, the throughput is significantly improved, bringing a real gigabit high-speed extreme experience.

#### Intelligent AP management technology, AP zero configuration, plug and play

In the FIT AP application mode, the zero-configuration FIT AP can be found and automatically connected to the IGW500 series converged internet gateway through the L2/L3 network. The converged gateway can configure, operate and manage the FIT AP. IGW500 converged gateway supports rich L2/L3 functions, and forms the management and monitoring of FIT AP through the networks.

#### Support 802.11k/v/r protocols for fast WiFi roaming

The IAP300-822-PE supports intelligent fast roaming technology, significantly improving user experience when mobile clients move between APs. By optimizing the switching process between APs and utilizing techniques like PMK Caching, it ensures seamless mobility and smooth roaming. This enhancement is crucial for maintaining service continuity and reliability, especially for latency-sensitive applications running over the WLAN.

Compared to basic roaming solutions, this fast roaming technology provides quicker AP switching, reduced packet loss, and a smoother experience for roaming clients. This is essential for mobility-enabled WLAN applications.

#### Support MU-MIMO, higher capacity

The IAP300-822-PE supports MU-MIMO (multi-user multi-input multi-output), realize concurrent transmission of multiple Wi-Fi users, double the wireless effective capacity, and easily deal with high-density scenes. The wired adopts two gigabit ethernet interfaces for uplink, without the bottleneck of wireless bandwidth.

5GHz has more abundant bandwidth resources and less wireless interference. 802.11ax protocol adopts the latest modulation technology to greatly improve the wireless rate. Compared with traditional device, it has higher speed and larger capacity. At the same time, it realizes the effects of intelligent load and 5GHz prior, improves the utilization of 5GHz band, and improves the total capacity.

#### Unique antenna signal optimization algorithm, improving AP signal coverage

The unique antenna signal optimization algorithm is adopted to make IAP300-822-PE signal have wide coverage and strong penetration ability. A single AP can cover 25-50 meters based on different environment scenarios which can reduce customers' investment in hardware equipment.

#### SSID + VLAN binding, ensuring information security

The IAP300-822-PE supports transmitting 32 SSIDs at the same time. By setting different passwords for each SSID, dividing individual VLAN ID and assigning different network segments, it is easy to realize the effect that different wirelesses (SSID) transmit different services. By this way, sensitive information can be safely isolated internally.

#### One-key network optimization, improving the maintenance efficiency

The IAP300-822-PE support one-key network auto channel optimization function. This will greatly improve the maintenance efficiency and reduce the troubleshooting cost.

#### Green design and energy saving

The IAP300-822-PE adopts professional green environmental protection and low power consumption design. The device has low calorific value and supports green AP mode. It also supports U-APSD that allows devices to enter a low-power sleep mode when not actively transmitting data while ensuring they remain reachable.

# **Technical Specifications**

Product Model	IAP300-822-PE
Version	V2
Interface Specification	
Service Port	1*10/100/1000Mbps Base-T adaptive Ethernet Port, 802.3at PoE
Power Interface	1*12VDC (Nominal, +/-5%)
Indicators	1*Multi-Color LED (For System and Radio status)
Reset Button	1*Rest Button (Factory reset; WPS)
Environment Specification	
Working Temperature	0°C to +45°C
Working Humidity	10% to 90% non-condensing
Storage Temperature	-40°C to +70°C
Storage Humidity	5% to 95% non-condensing
IP Rating	IP51
Weight	0.62 kg
Dimension(W*D*H) mm	197*197*58
Hardware Specification	
Installation Mode	Ceiling Mounting
Power Supply	Adapter: DC 12V/1.5A (optional) PoE Standard: IEEE 802.3at When both DC and PoE power sources are available, DC power takes priority over PoE.
Power Consumption	<13W (without USB output)
Wireless Specification	
RF Design	Dual-band design: - Radio1: 2.4GHz, 2 streams: 2*2 - Radio2: 5GHz, 2 streams: 2*2
Operating Bands	- Radio1: 2.400-2.4835GHz - Radio2: 5.150–5.350GHz, 5.47–5.725GHz, 5.725–5.850GHz
Transmission Rate	- 802.11b: 1Mbps, 2Mbps, 5.5Mbps, 11Mbps - 802.11a/g: 6Mbps, 9Mbps, 12Mbps, 18Mbps, 24Mbps, 36Mbps, 48Mbps, 54Mbps - 802.11n: 6.5Mbps-300Mbps (MCS0-MCS31, HT20-HT40), 400Mbps with 256-QAM - 802.11ac: 6.5Mbps-866Mbps (MCS0-MCS9, NSS=1-2, VHT20-VHT160) - 802.11ax (2.4GHz): 8.6Mbps-574Mbps (MCS0-MCS11, NSS=1-2, HE20-HE40) - 802.11ax (5GHz): 8.6Mbps-2,402Mbps (MCS0-MCS11, NSS = 1-2, HE20-HE160)
Antenna	Internal 4 Antennas
Antenna Gain	2.4GHz: 4.0dBi 5GHz: 4.0dBi
Transmit Power	2.4GHz: +23dBm 5GHz: +23dBm The actual transmit power complies with the regulatory requirements for radio frequency emissions in various countries and regions
Transmit Power Adjustment	1 dBm

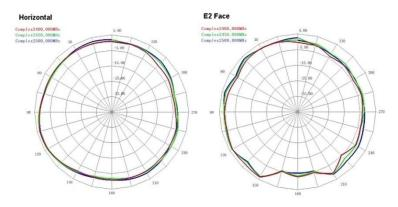
Modulation Mode	- 802.11b: BPSK, QPSK, CCK - 802.11a/g/n: BPSK, QPSK, 16-QAM, 64-QAM - 802.11ac: BPSK, QPSK, 16-QAM, 64-QAM, 256-QAM - 802.11ax: BPSK, QPSK, 16-QAM, 64-QAM, 256-QAM, 1024-QAM
Modulation and Encoding	- Low Density Parity Check (LDPC) - Maximum Likelihood Detection (MLD)
Advanced RF Features	- TPC (Transmit Power Control) - ACS (Automatic Channel Scanning)
Fast Roaming	- 802.11 K/V, PMK Caching
Rate Limitation	- Based On SSIDs - Based On Users
Load Balancing	- Based On Users
Software Specification	
WIFI Standards	IEEE 802.11a/b/g/n/ac/ax
SSID Numbers	32*SSIDs (2.4GHZ+5GHZ)
Channelization	20, 40, 80, 160 MHz
STA Capacity	512-1024
Working Mode	FIT/FAT Mode
Network Features	PPPoE Client, DHCP Server/Client, Static IP, DNS Proxy, Bridge, NAT (Note: FAT Working Mode)
Security Type	Open, PSK, WPA-Personal, WPA-Enterprise, WPA2-Personal, WPA2-Enterprise, WPA3-Personal, WPA3-Enterprise, Portal, 802.1X, Radius
Working Bandwidth	- 802.11ax: HE160, HE80, HE40, HE20 - 802.11ac: VHT160, VHT80, VHT40, VHT20 - 802.11n: HT40, HT20
Data Rate	- Radio1: 2.4GHz, 574Mbps - Radio2: 5GHz, 2.402Gbps
MIMO Technologies	<ul> <li>- Multi-User Multiple Input Multiple Output (MU-MIMO)</li> <li>- Maximum Ratio Combining (MRC)</li> <li>- Space-Time Block Coding (STBC)</li> <li>- Cyclic Delay/Cyclic Shift Diversity (CDD/CSD)</li> <li>- Dynamic MIMO power saving</li> </ul>
Energy Saving	- U-APSD - Green AP mode
Advanced WIFI Features	- Orthogonal Frequency Division Multiple Access (OFDMA) - Short GI (Short Guard Interval) - DFS (Dynamic Frequency Selection) - Spectrum Navigation

# **Order Information**

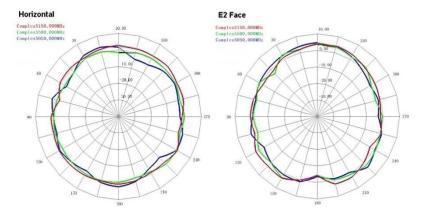
Model	Description	
IAP300 Series AX3000 Access Point		
IAP300-822-PE	V2 Version: IAP300-822-PE, AX3000 ceiling mount Wi-Fi6 802.11a/b/g/n/ac/ax, Dual frequency band, dual mode, forwarding performance of the whole device 2976Mbps, 2:2 MIMO, inbuilt antennas, PoE power input, 1*1000M RJ45 LAN (PoE)	

# **Antenna Patterns**

• 2.4GHz Wi-Fi (Antennas 1,2)

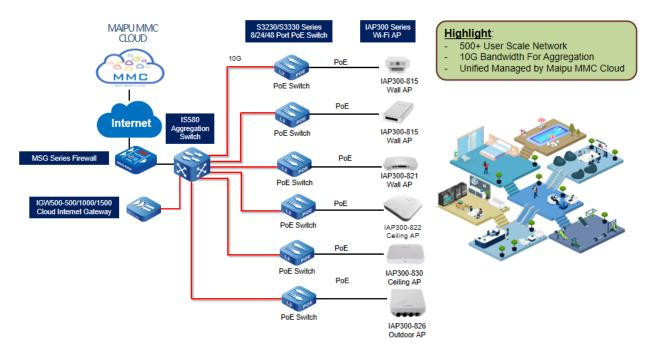


• 5GHz Wi-Fi (Antennas 1,2)

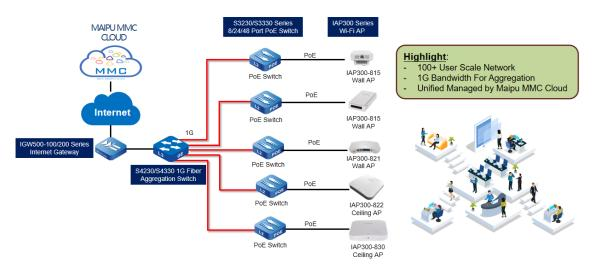


## **Application Scenario**

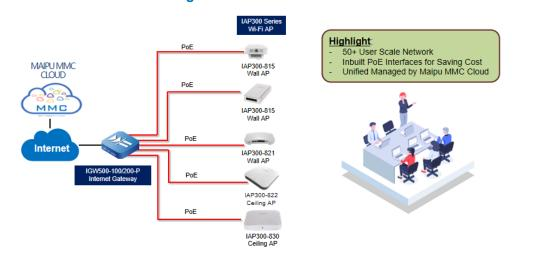
#### Scenario One: Medium-Sized Networking



#### **Scenario Two: Branch Networking**



#### **Scenario Three: Small Office Networking**





All rights reserved. Printed in the People's Republic of China.

No part of this document may be reproduced, transmitted, transcribed, stored in a retrieval system, or translated into any language or computer language, in any form or by any means, electronic, mechanical, magnetic, optical, chemical, manual or otherwise without the prior written consent of Maipu Communication Technology Co., Ltd.

Maipu makes no representations or warranties with respect to this document contents and specifically disclaims any implied warranties of merchantability or fitness for any specific purpose. Further, Maipu reserves the right to revise this document and to make changes from time to time in its content without being obligated to notify any person of such revisions or changes.

Maipu values and appreciates comments you may have concerning our products or this document. Please address comments to:

Maipu Communication Technology Co., Ltd Maipu Mansion, No.16, Jiuxing Avenue Hi-Tech Zone Chengdu, Sichuan Province P. R. China 610041 Tel: (86) 28-65544850,

Tel: (86) 28-65544850, Fax: (86) 28-65544948, URL: http://www.maipu.com Email: overseas@maipu.com

All other products or services mentioned herein may be registered trademarks, trademarks, or service marks of their respective manufacturers, companies, or organizations.





**FACEBOOK** 

LINKEDIN